







6"-

PRODUCT DETAILS

The Product Description of SUP Paddle Board



ltem	Inflatable Sup Surfboard Sup Boards Paddle Board
Size	320x80x15cm/10.5'x31"x6" or can be customized
Material	Drop stitch PVC, EVA
Design	OEM Customized
Color	Customized Color
Length	9'-14' or customized
Accessories	Paddle, hand pump, backpack, ankle leash, fin and repair kit.

The Features of SUP Paddle Board

 Highly Durable: We use a high-tech process to transform military-grade PVC into a rocksolid rigid platform. With a core of composite drop-stitch fibers connected to the nearly indestructible outer skin, Drift boards stand up to anything you want to do on the water.
Rigid Design: It feels very similar to a hard board. The board is made of Military Ultra Light PVC Drop Stitch Fabric.Constructed with additional PVC layer of board rails are highly strengthened the board.

3) Deck Features: 5mm Comfort diamond groove traction for grip. 316 Stainless Steel D-Rings and bungee on the front deck for storage.

4) Inflatable standup paddle board, paddle, high-end pump, leash, travel backpack, waterproof bag, removable fin, and repair kit.

5) Combined of technology of gluing and heat-bonding.

6) No twisting, no heating, no bubbles.

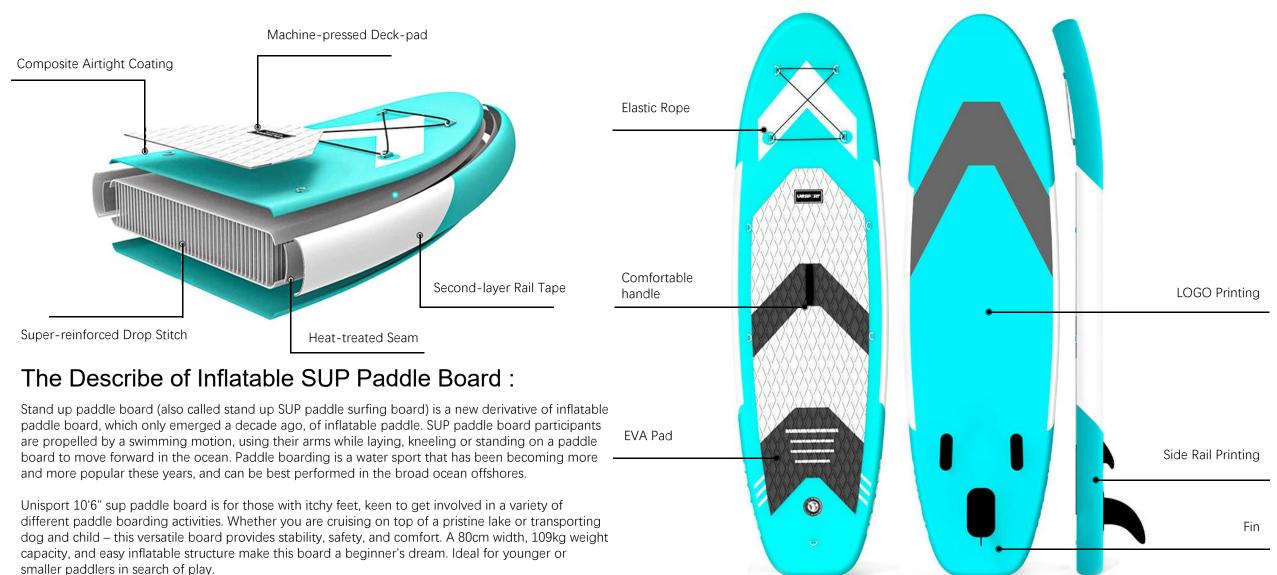
7) High quality fins.

8) High pressure pump, high quality paddle, and seat for option.

9) OEM is acceptable.

The Materials and Structures of SUP Paddle Board

OEM Paddle Board



Get a board you will love today.You can upgrade the board with your hobby. Like add four D-rings on EVA pad. Upgrade the valve. Change the color of the board. Double bungee. Change the handle place..... We can do anything with your mind.



Accessories



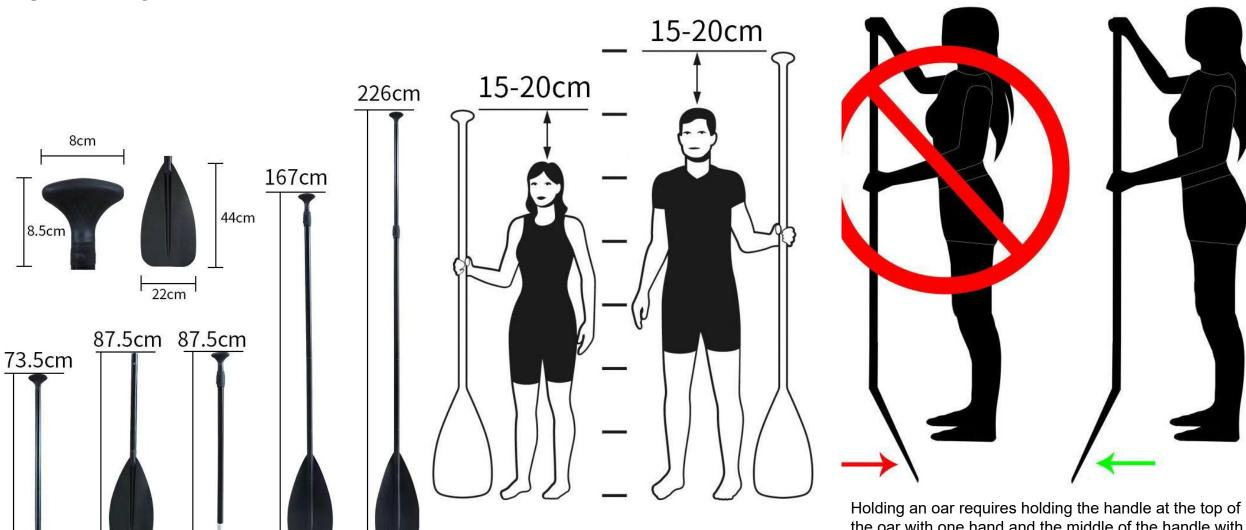


Conventional accessories

SUP Pressure Pump Detachable Paddle Big Tail Fin Safety Foot Rope Backpack Repair Kit

Optional customize accessories Optimize the product detail. As long as you need, we will customize it for you.


USE THE OARS



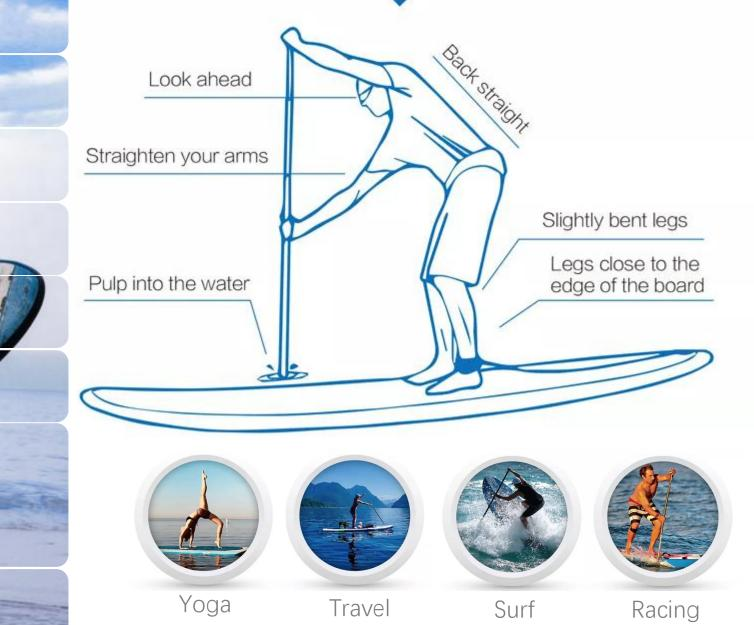
Paddle board size

TIPS: The length of the paddle should be 15-20cm longer than your height.

Holding an oar requires holding the handle at the top of the oar with one hand and the middle of the handle with the other. The surface of the oar is directional, and the tilting side of the oar needs to be pulled forward. When the hand needs to be changed, the hand holding the top of the oar should be moved to the position of the other hand, and then the other hand should hold the handle of the oar.



Correct use of standing paddle board posture
































DABEN INDUSTRIAL(HK)LIMITED ----Your Best Supplier

Contact Person: Ben +86 13613068266 +86 (0755)23943956 ben@resortssupply.com www.resortssupply.com

Rm709, 7th Floor, Bldg 3rd, HanYu Fortune Plaza, FuYong Town, Bao An District, Shenzhen, China.